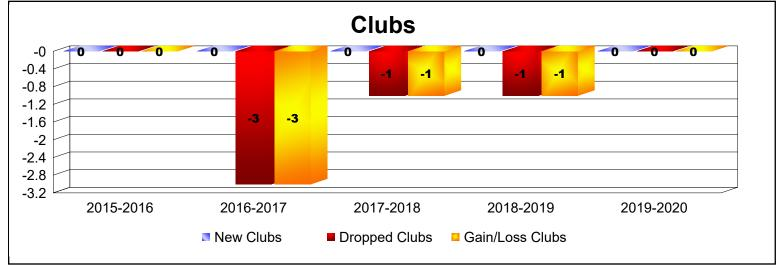
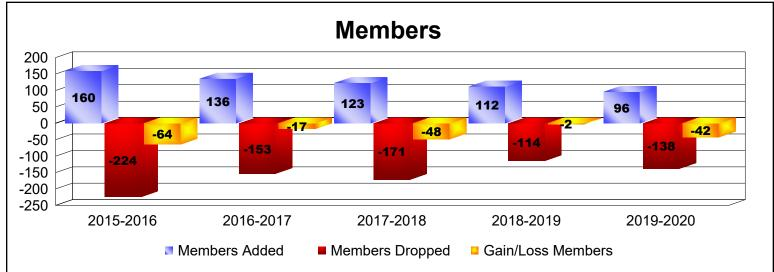
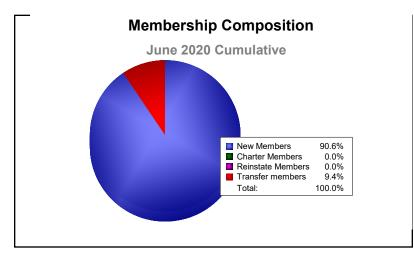
District 114 O

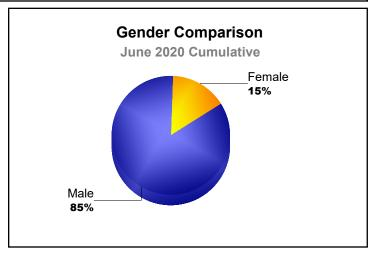
As of June 2020 Cumulative

Year	New Clubs	Dropped Clubs	Gain/ Loss Clubs	New Members	Charter Members	Reinstate Members	Transfer Members	Total Member Added	Total Members Dropped	Gain/ Loss Members
2015-2016	0	0	0	131	4	4	21	160	-224	-64
2016-2017	0	-3	-3	121	0	0	15	136	-153	-17
2017-2018	0	-1	-1	100	0	1	22	123	-171	-48
2018-2019	0	-1	-1	105	2	2	3	112	-114	-2
2019-2020	0	0	0	87	0	0	9	96	-138	-42
Average	0	-1	-1	109	1	1	14	125	-160	-35









MBR0065 Page 1 of 1 7/7/2020 3:39:39AM